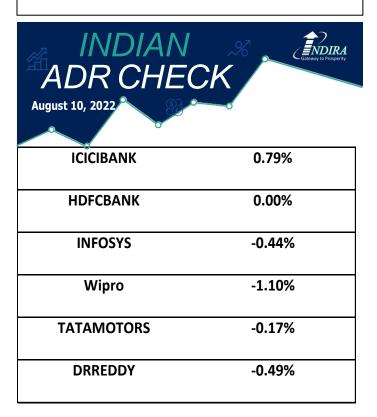




Finally the market broke its consolidation range of previous week and decisively pushed the Nifty50 above 17,500 mark on August 8, aided by buying in banking and financial services, auto, metal and select FMCG stocks. Declining oil prices, consistent FIIs interest in Indian equities and positive global cues pushed the market higher.

The BSE Sensex jumped 465 points to 58,853, and the Nifty50 rose 128 points to close above 17,500 mark, while the Nifty Midcap and Smallcap 100 indices gained 0.35 percent each.



STOCKS TO WATCH TODAY

- HDFCBank
- BDL
- Siemenes
- M&m
- BEML

STOCKS IN NEWS

Strides Pharma:

The company has a target to launch 20 product every year in the us market and has a growth outlook of \$250 million in fy23 for the us business

AUBANK:

The bank approved issue prise of QIP at rs 580 per share (including a premium of rs 570 per share) which is at a discount of 1.83% of the floor price.

Spandana Spoorthy:

The RBI imposed penalty of rs 2.33 cr for failure to adhere to pricing of credit guidelines for NBFCs

Godrej Agrovet:

Promoter godrej industries bought 85616 shares on august 13

FOREIGN BROKRAGES REPORT



Brokerage name	RATING	WEIGHTAGE	INDUSTRY	Stocks NSE code	Target	CMP	Target %
GS	upgrade	BUY	E-Retail/	ZOMATO	100	46	117%
CLSA	upgrade	OUTPERFORM	Diversified FMCG	ITC	330	307	7%
MORGAN STANLEY	upgrade	OVERWEIGHT	Diversified FMCG	ITC	330	307	7%
CLSA	upgrade	SELL	Tractors	ESCORTS	1612	1723	-6%
MORGAN STANLEY	upgrade	OVERWEIGHT	E-Retail/	ZOMATO	80	46	74%

STOCKS UNDER F&O BAN ON NSE

Balrampur Chini Mills, Delta Corp, Escorts

EARNINGS REVIEWS



SBIN QOQ (Q1FY22)CONSOLIDATED

- 1. Sales up by 3% at 76781 cr V/S 74608 on QoQ basis.
- 2. Quarter Sales is increasing from last 6 gtr
- 3. PAT margin at 10% V/S 13% on QoQ basis
- 4. Operating Profit down by -3.00% at 52196 cr V/S 53802 cr on QoQ basis.



Vinatiorg QOQ (Q1FY22) CONSOLIDATED

- 1. Sales up by 4% at 506 cr V/S 486 on QoQ basis.
- 2. Sales is increasing from last 3 qtr

- 3. Profit up by 0.10% at 101 cr V/S 101 cr on QoQ basis.
- 4. PAT margin at 20% V/S 21% on QoQ basis



TITAN QOQ (Q1FY22)CONSOLIDATED

- 1. PAT margin at 9% V/S 7% on QoQ basis
- 2. Sales up by 24% at 8975 cr V/S 7267 on QoQ basis.
- 3. Operating Profit up by 52% at 1240 cr V/S 816 cr on QoQ basis.
- 4. Profit up by 49.90% at 790 cr V/S 527 cr on QoQ basis.

STOCKS WITH A HIGH DELIVERY PERCENTAGE



A HIGH DELIVERY PERCENTAGE SUGGESTS THAT INVESTORS ARE SHOWING INTEREST IN THESE STOCKS.

Symbol	Future Price	Future Price %	Oi Future	Oi Future %	Delivery	Delivery %
MFSL	823.55	-0.24%	15,89,900	5.39%	7,45,860	79.06%
CROMPTON	375.7	-2.82%	37,84,500	28.99%	2,27,82,919	70.10%
ITC	311.5	0.44%	7,83,52,000	-3.52%	71,09,643	68.68%
ICICIGI	1,205.55	-0.06%	36,73,275	3.10%	3,88,645	68.47%
INFY	1,621.15	1.15%	3,58,74,300	-1.95%	36,13,519	66.04%
BAJAJ-AUTO	4,001.65	-0.02%	19,48,750	-0.89%	2,44,278	64.51%
RELIANCE	2,540.00	-1.28%	3,31,74,250	0.58%	41,56,040	63.28%
NMDC	111.7	4.05%	8,85,43,850	-3.60%	9,36,27,629	62.53%
ICICIBANK	835.2	2.16%	6,44,18,750	0.22%	1,00,69,332	61.61%
AMBUJACEM	384.65	0.35%	5,07,11,400	1.67%	31,32,536	61.22%

STOCKS SAW LONG BUILD-UP

Symbol	Future Price	Future Price %	Oi Future	Oi Future %
ICICIPRULI	577.95	2.76%	80,62,500	20.71%
JKCEMENT	2,633.45	3.27%	4,63,000	13.76%
PEL	1,736.65	0.07%	47,91,600	8.18%
GODREJCP	875.9	2.06%	67,25,000	7.79%
CONCOR	687.15	1.17%	46,55,000	7.33%
NTPC	153.5	0.95%	6,64,27,800	6.61%
INDIGO	2,091.30	4.95%	26,20,500	6.43%
RAMCOCEM	752.9	2.28%	54,58,700	6.39%
DALBHARAT	1,622.65	3.39%	13,71,000	5.42%
NAVINFLUOR	4,493.30	3.58%	5,96,925	5.36%

STOCKS SAW LONG UNWINDING

Symbol	Future Price	Future Price %	Oi Future	Oi Future %
BEL	274.75	-3.00%	2,64,21,400	-10.34%
BOSCHLTD	17,431.10	-1.01%	1,65,000	-4.71%
FSL	105.55	-0.09%	1,91,72,400	-4.38%
IPCALAB	1,013.45	-1.15%	8,29,400	-4.35%
SUNPHARMA	915.15	-0.49%	2,05,29,600	-3.91%
TATACHEM	953.6	-0.22%	49,54,000	-3.30%
UBL	1,611.00	-0.13%	11,29,200	-2.96%
HAVELLS	1,291.60	-1.73%	53,73,000	-2.76%
INDHOTEL	270.6	-0.37%	2,54,35,128	-2.72%
PVR	2,121.20	-1.43%	26,41,430	-2.60%

MORNING REPORT

STOCKS SAW SHORT BUILDUP

Symbol	Future Price	Future Price %	Oi Future	Oi Future %
GAIL	132.8	-5.38%	4,58,65,900	43.99%
BALRAMCHIN	351.55	-3.92%	1,06,73,600	31.1496
CROMPTON	375.7	-2.82%	37,84,500	28.99%
BALKRISIND	2,161.75	-6.88%	18,55,500	25.69%
DELTACORP	195.05	-0.46%	2,02,19,300	16.47%
INTELLECT	613.75	-1.53%	18,78,750	6.05%
SBIN	530.4	-0.64%	5,52,19,500	6.05%
MFSL	823.55	-0.24%	15,89,900	5.39%
VOLTAS	970.85	-3.28%	42,52,500	5.36%
CANBK	222.45	-1.20%	4,24,25,100	3.81%

STOCKS SAW SHORT COVERING

Symbol	Future Price	Future Price %	Oi Future	Oi Future %
NAM-INDIA	300.45	0.27%	25,05,600	-8.26%
ASTRAL	1,997.65	1.31%	6,58,900	-7.13%
MUTHOOTFIN	1,147.85	3.69%	45,64,125	-7.02%
ALKEM	3,125.70	0.32%	4,24,000	-6.03%
ioc	70.85	2.61%	7,78,14,750	-4.86%
LAURUSLABS	547.85	0.53%	58,82,400	-4.79%
JUBLFOOD	578.55	1.27%	1,03,21,250	-4.77%
GUJGASLTD	434.6	0.03%	55,66,250	-4.11%
POWERGRID	221.7	1.26%	4,22,82,000	-4.03%
PIIND	3,254.75	3.07%	17,83,250	-3.80%



BSE Code	Company	Industry	Mcap	Score
533278	COALINDIA	Mining	130742.28	93
500331	PIDILITIND	Chemicals	128190.45	55
500440	HINDALCO	Aluminium	93100.46	86
505200	EICHERMOT	Automobiles	85834.79	73
500800	TATACONSUM	Tea	74926.76	81
542830	IRCTC	Travel Agencies	51364	83
500488	ABBOTINDIA	Pharmaceuticals	43837.79	88
500368	PATANJALI	Solvent Extraction	40948.86	60
533098	NHPC	Power Generation	36061.67	50
543220	MAXHEALTH	Healthcare	35852.23	37

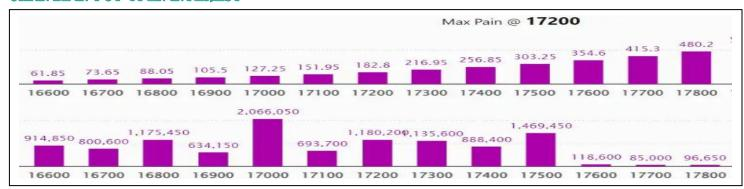



OPTION DATA

CHANGE IN CALL OPEN INTREST



CHANGE IN PUT OPEN INTEREST





CASH MARKET	RS CRORE
FII CASH	1449
DII CASH	-140
FII's IN DERIVATIVES	RS CRORE
INDEX FUTURES	137.8
INDEX OPTIONS	5330
STOCK FUTURES	436
STOCK OPTIONS	-158

TODAY'S CORPORATE ACTIONS

- Ex-Date Final Dividend : CITY UNION BANK LTD, GREAT EASTERN SHIPPING CO.LTD, NHPC LTD, NTPC LTD
- Ex-Date Stock Split/Bonus Issue:
- Record Date Right: Alkem Laboratories Ltd, CASTROL INDIA LTD

INDICES TREND

Indices	07-08-2022	05-08-2022	04-08-2022	03-08-2022	02-08-2022
Dow Jones Industrial Average	strong	strong	strong	strong	strong
NASDAQ	strong	strong	strong	strong	strong
DAX	strong	strong	strong	strong	strong
CAC	strong	strong	strong	strong	strong
FTSE 100	strong	strong	strong	strong	strong
Nikkei 225	strong	strong	strong	strong	strong
Shanghai Composite	strong	strong	moderate	weak	weak
Hang Seng	weak	weak	weak	weak	weak

Indian Indices	07-08-2022	05-08-2022	04-08-2022	03-08-2022	02-08-2022
Nifty 50	strong	strong	strong	strong	strong
Nifty Bank	strong	strong	strong	strong	strong
Nifty Midcap 50	strong	strong	strong	strong	strong
Nifty Midcap 100	strong	strong	strong	strong	strong
Nifty Metal	strong	strong	strong	strong	strong
Nifty MNC	strong	strong	strong	strong	strong
Nifty Media	strong	strong	strong	strong	strong
Nifty Pharma	strong	strong	strong	strong	strong
Nifty PSU Bank	strong	strong	strong	strong	strong
Nifty IT	strong	strong	strong	strong	strong
Nifty Infra	strong	strong	strong	strong	strong
Nifty Energy	strong	strong	strong	strong	strong
Nifty FMCG	very strong	very strong	very strong	strong	strong
Nifty Financial Services	strong	strong	strong	strong	strong
Nifty Realty	moderate	moderate	weak	weak	strong
Nifty Auto	strong	strong	strong	strong	strong
Nifty Commodity	strong	strong	strong	strong	strong
Nifty PSE	strong	strong	strong	strong	strong
Nifty Service Sector	strong	strong	strong	strong	strong

6 INDIRA SECURITIES PVT. LTD. August 22

INDICES TREND



NCDEX	07-08-2022	05-08-2022	04-08-2022	03-08-2022	02-08-2022
TMC	weak	weak	weak	weak	weak
CHANA	moderate	moderate	moderate	moderate	moderate
CASTOR	weak	weak	weak	weak	weak
GUARSEED	weak	weak	weak	very weak	weak
SYBEANIDR	weak	weak	weak	weak	weak
DHANIYA	weak	weak	weak	weak	moderate
RMSEED	strong	strong	strong	strong	strong
COCUDAKL	strong	strong	moderate	weak	weak
JEERA	weak	weak	strong	strong	strong
SYOREF	weak	weak	weak	weak	weak

MCX	07-08-2022	05-08-2022	04-08-2022	03-08-2022	02-08-2022
GOLD	strong	strong	strong	strong	strong
SILVER	strong	strong	moderate	strong	moderate
CRUDE	strong	weak	weak	weak	weak
NATURALGAS	moderate	weak	strong	strong	weak
LEAD	strong	strong	strong	moderate	moderate
СРО	strong	strong	strong	strong	strong
ZINC	strong	strong	strong	strong	strong
COPPER	strong	strong	strong	weak	weak
MENTHAOIL	weak	weak	weak	weak	weak
COTTON	strong	strong	strong	strong	strong
ALUMINIUM	strong	strong	strong	weak	weak
NICKEL	weak	weak	weak	weak	weak

Currency	07-08-2022	05-08-2022	04-08-2022	03-08-2022	02-08-2022
USDINR	strong	strong	strong	strong	weak
EURINR	moderate	moderate	weak	weak	weak
GBPINR	strong	strong	strong	strong	strong
JPYINR	moderate	moderate	strong	moderate	strong

7 INDIRA SECURITIES PVT. LTD. August 22

Disclaimer: This report is for private circulation within the Indira Group. This report is stictly confidential and for infromation of the selected recipient only and may not be atered in any way, transmitted to, copied or distributed, in part or in whole, to any other person or to the media or reporoduced in any form. This report should not be construed as on offer or solicitation to buy or sell any securities or any interest in securities. It does not consultute a personal recommendation or take into account the particular investement objectives, financial situations, or any such fector. The information, opinions estinates and foresasts conteined here have been obtained from, or are based upon, sources we believe to be reliable, but no representation of warranty, express or implied, is made by us to their accuracy or completeness. Opinions expressed are our current opinions as of the date appearing on this material only and are subject to change without notice.